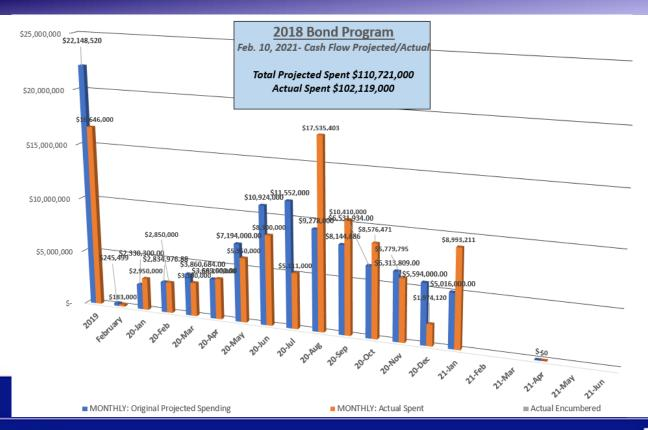
# 2018 Bond - Update

- ➤ Total Bond Expenditures
- ➤ Projects By Feeder





# Monthly- Cash Flow Diagram





## Total Bond Expenditures

		<b>Total Amount</b>
Feeder	▼ Total Bond Budget	Encumbered
<b>⊞ BHS</b>	\$18,673,975.91	\$11,347,867.90
<b>⊞ DW</b>	\$52,867,503.56	\$25,643,248.80
<b>HLHS</b>	\$22,264,618.30	\$8,181,714.11
<b>MVHS</b>	\$65,384,314.25	\$55,289,647.04
<b>HTVHS</b>	\$38,614,898.50	\$29,423,365.82
<b>Grand Total</b>	* \$197,805,310.52	\$129,885,843.67

\* Original Bond Added Bond Premium Grants (Head Start / BEST) \$149,000,000

\$ 41,180,574

8,192,194 now \$7,624,736





# District Wide - Summary

		<b>Total Amount</b>
Feeder	▼ Total Bond Budget	Encumbered
<b>□ DW</b>	\$52,867,503.56	\$25,643,248.80
Bond Contingency	\$11,213,184.89	\$0.00
Bond Inflation	\$3,695,396.03	\$0.00
Bond Management	\$3,443,915.93	\$1,203,119.69
Charter Schools	\$1,300,000.00	\$1,000,947.33
<b>Community Connections</b>	\$386,296.75	\$39,072.83
District Wide Furniture	\$4,972,500.00	\$1,077,191.77
Environmental	\$985,120.96	\$163,512.19
Ferguson High School	\$915,727.50	\$396,788.81
Roofing	\$12,757,097.00	\$9,673,489.97
Security	\$5,765,000.00	\$5,601,560.42
Support Buildings/DW Projects/IT	\$7,433,264.50	\$6,487,565.79





# Berthoud High School - Feeder

		<b>Total Amount</b>	
Feeder	▼ Total Bond Budget	Encumbered	
⊟BHS	\$18,673,975.91	\$11,347,867.90	
Berthoud Elementary	\$5,501,926.00	\$4,448,533.42	*
Berthoud High School	\$5,812,620.00	\$2,212,037.37	*
Ivy Stockwell Elementary	\$4,163,063.50	\$4,017,983.04	*
Turner Middle School/ECE	\$3,196,366.41	\$669,314.07	*

Roofing is tracked under District Wide summary. (Black = Completed Red = 2021)









## Thompson Valley HS - Feeder

		Total Amount
Feeder	■ Total Bond Budget	Encumbered
□TVHS	\$38,614,898.50	\$29,423,365.82
BF Kitchen Elementary	\$2,040,018.50	\$151,829.94
Big Thompson Elementary School	\$1,845,474.00	\$281,902.28
Carrie Martin Elementary	\$1,165,537.00	\$1,070,291.46
Namaqua Elementary School	\$1,447,891.00	\$230,816.43
Sarah Milner Elementary School	\$1,203,018.50	\$1,052,605.98
Thompson Valley High School	\$9,055,243.00	\$7,905,172.50
TCC / FHS - (Van Buren)	\$18,389,169.00	\$18,321,124.06
Walt Clark Middle School	\$3,468,547.50	\$409,623.17



\* Roofing is tracked under District Wide summary.

H 💆 🖸 🔞

## Mountain View HS - Feeder

Feeder	☐ Total Bond Budget	Total Amount Encumbered
■MVHS	\$65,384,314.25	\$55,289,647.04
Conrad Ball Middle School	\$2,441,730.00	\$295,470.91
High Plains	\$107,205.00	\$12,588.83
Mary Blair Elementary School	\$1,593,873.50	\$131,574.91
Monroe Elementary School/ECE	\$1,883,871.25	\$1,458,304.37
Mountain View High School	\$5,745,465.00	\$1,933,739.90
New PK8	\$45,502,250.00	\$43,806,470.57
CE @ Stansberry Elementary School	\$6,837,485.50	\$6,583,462.33
Winona Elementary School	\$1,272,434.00	\$1,068,035.22



\* Roofing in 2019 is tracked under District Wide summary.

## Loveland HS - Feeder

		Total Amount	
Feeder	▼ Total Bond Budget	Encumbered	
<b>□ LHS</b>	\$22,264,618.30	\$8,181,714.11	
Bill Reed Middle School	\$3,134,777.75	\$282,212.40	,
Centennial Elementary School	\$1,081,133.50	\$137,481.65	7
Cottonwood Elementary School	\$1,235,504.50	\$91,860.32	6
Coyote Ridge Elementary School	\$847,113.50	\$84,844.62	
Garfield Elementary	\$1,588,793.50	\$400,877.80	, 7
L. Edmondson Elementary/ECE	\$1,160,290.25	\$206,040.03	4
Lincoln Elementary School	\$1,299,123.50	\$370,664.76	1
Loveland High School	\$7,270,642.80	\$6,185,255.70	ל
Lucile Erwin Middle School	\$2,377,599.50	\$144,114.37	,
Ponderosa Elementary School	\$746,421.00	\$184,085.82	
Truscott Elementary School	\$1,523,218.50	\$94,276.64	<b>t</b>



\* Roofing in 2019 is tracked under District Wide summary.

F 💆 🖸 🔞

# **Bond Work Summary**

### Spring Break Work

Being Finalized

#### **Summer 2021**

- 31 schools
- 1 Support Building
- Pricing is coming in within Budgets for GMP's
- Schedules are being developed

#### **Critical Communication:**

- ✓ Weekly updates to Principals
- ✓ Project Teams will meet with school staff
- ✓ Packing / Moving process
- ✓ Coordination with TSD Departments
- ✓ Update Facility Use Issue after spring break



# **Facility Use**

#### **Summer 2021 Bond Projects Facility Availability**

Does not include Facility Services OR other Department projects.

PRINCIPAL to follow District-issued guidelines for all access.


**CONSTRUCTION SITES:** Principal to also work with Project Manager for all access.

		Summer				
	TSD Site	Bond Projects	Availability*	Project Type	*PROJECT MANAGER	Number
ES	Berthoud Elementary		CLEAR			
ES	B.F. Kitchen Elementary	YES	Restricted	Renovation, Site	John Sinnett	970.566.2909
ES	Big Thompson Elementary	YES	Restricted	Renovation, Site	John Sinnett	970.566.2909
ES	Carrie Martin Elementary		CLEAR			
ES	Centennial Elementary		CLEAR			
ES	Cottonwood Plains Elementary		CLEAR			
ES	Coyote Ridge Elementary		CLEAR			
ES	Garfield Elementary	YES	Restricted	Renovation, Site	Zach Chambers	970.567.5966
ES	Ivy Stockwell Elementary	YES	Restricted	Potential Roof	John Sinnett	970.566.2909
ES	Laurene Edmondson Elementary	YES	CLEAR			
ES	Lincoln Elementary	YES	Restricted	Renovation, Potential Roof	Zach Chambers	970.567.5966
ES	Mary Blair Elementary		CLEAR			
ES	Monroe Elementary		CLEAR			
ES	Namaqua Elementary	YES	Restricted	Renovation	John Sinnett	970.566.2909
ES	Ponderosa Elementary		CLEAR			
ES	Sarah Milner Elementary		CLEAR			
ES	Stansberry Elementary - ECE	YES	Restricted	ECE reno Phase 3, Cooling, Playground	Zach Chambers	970.567.5966
ES	Truscott Elementary		CLEAR			



# **Abatement & Flooring**

Monroe ES



Berthoud HS

Turner MS










# **Abatement & Flooring**

## Garfield ES



#### Carrie Martin ES










## Mechanical



# **Athletics**





**TVHS** 






# **Additions**





Ivy ES

# **Furniture Refresh**



# Playgrounds



Laurene Edmondson ES



Big T ES

Namaqua ES





www.thompsonschools.org









# DRIG-FREE COLERATING OR CHARLES AND COLERATING OR CHARLES AND COLERATIONS OF CHARLES AND COLERATIONS O

Cameras

# **Security**

Hardware









## **CBOC - ACTION ITEMS**

#### Berthoud Elementary / Ivy Stockwell Elementary

April 2020 – Requested additional funding from Inflation, Environmental and Contingency for both schools.

> BES: \$720,000

\$545,000

Additions completed but some bond scope was priced and deferred for a Phase 2.

Berthoud ES: Funds remaining allow for Phase 2 to be completed with contingency

remaining.

Ivy ES: Budget does not provide for Phase 2 completion.

**ACTION:** Staff recommends moving funds from BES to Ivy ES to complete the work. The exact amount is being determined, but is approximately \$300,000.





